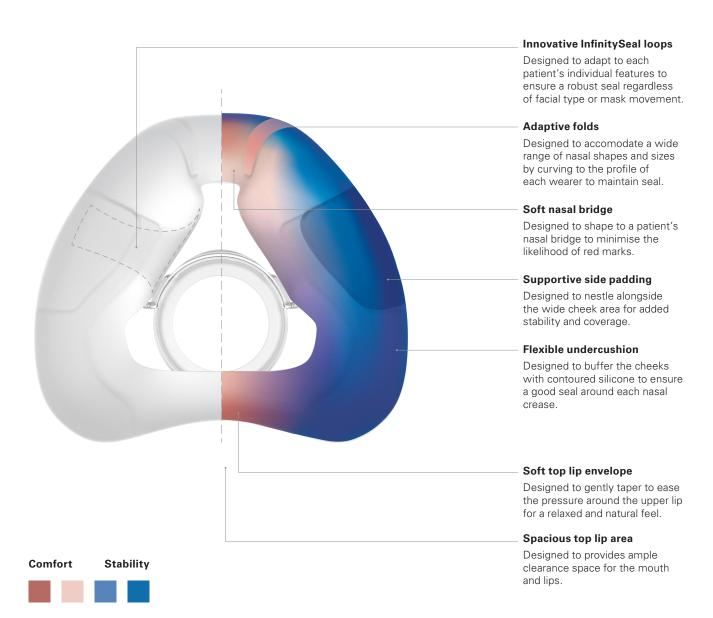
In a ResMed international study, AirFit N20 fit 99.4% of all patients.1



Evolving cushion technology: variable thickness designed for more comfort and stability











• Ensure the magnets on the lower straps

and pulling them away from the frame.

• Adjust the fastening tabs on the upper

and comfortable.

Reattach the fastening tabs.

straps until the mask feels even, stable

Refer to the user guide for further instructions.

• If they are clipped, detach them by twisting

are unclipped.







• Bring each of the magnets up to meet their corresponding clips on the frame.



• Repeat Step 4 with the lower straps.

• Pull the headgear over the head making





elbow, then click the elbow into the front of the mask.



• Start the device



Additional options

• A patient can position the lower part of the headgear over or under their hair to suit any hairstyle preference.



2 ResMed internal study of 24 existing ResMed patients, conducted between 23/11/2015 - 21/12/2015 comparing their current nasal mask with AirFit N20 mask with AirFit N20; ID A3695085.



ECREP ResMed (UK) Ltd 96 Jubilee Avenue

AirFit and InfinitySeal are trademarks of ResMed Ltd. Specifications may change without notice © 2016 ResMed Ltd. 1019720/1 2016-10





Every patient's face is different, but with our new AirFit N20, fitting a broad range of patients can be easy. This compact nasal mask gives patients a clear line of sight and accommodates their movements thanks to the InfinitySeal™ silicone cushion – designed to seal robustly regardless of facial shape or size.



Easy to fit

In a ResMed international study, our new AirFit N20 fit 99.4% of all patients tested.1 Set patients up right the first time: the silicone cushion is designed to adapt to different face shapes and sizes.

Comfortable to use

There's lightness and softness all around - from the cushion to the frame to the headgear.

Visual freedom

With its streamlined, minimalcontact fit and under-eye frame, the AirFit N20 allows patients to read or watch TV in bed.

ResMed.com/AirFitN20 ResMed.com/AirFitN20 At ResMed, we believe it's important to have a seal that inspires confidence. AirFit N20's combination of flexible frame and adaptive cushion design offers a stable, reliable seal for a wider range of patients.

AirFit N20 for Her

it offers a smaller size to suit

female facial contours.

Designed specifically for women,

Soft and gentle

and comfortably.

Dependable seal

variable pressures.

Extra movement

drag or leakage.

A short, flexible tube interconnects the elbow to the machine tube. It's designed to allow patients to move more easily

without encountering tube

Set patients up with a reliable

seal thanks to the InfinitySeal silicone cushion - designed to prevent blow-outs, tolerate misfitting and seal well under

The plush headgear is specifically designed for extra softness and to help ensure patients settle into therapy quickly



Soft frame Padding has been

at every touchpoint.

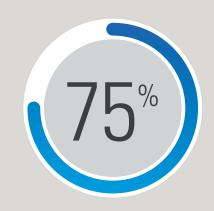
Visual freedom Let patients see and do more in bed with

Fast fitting time


with magnetic clips

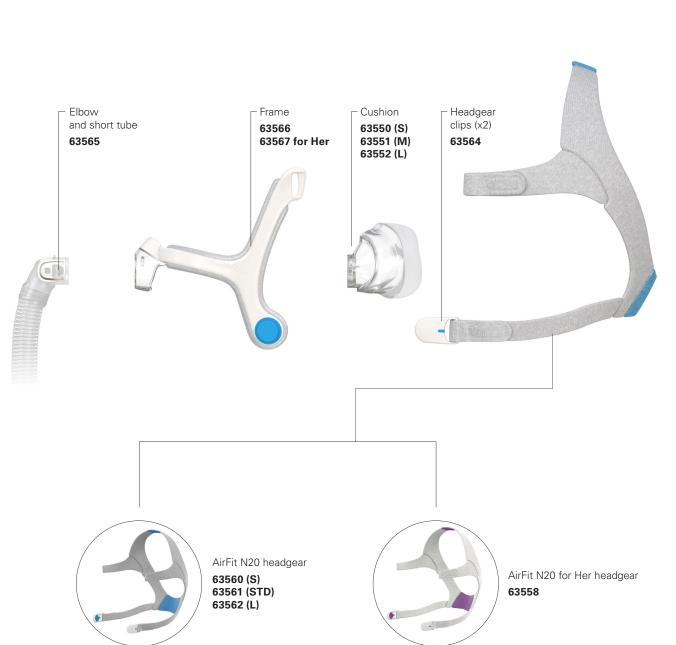
contact.

In a recent ResMed study, 75% of patients found AirFit N20 provides greater stability than their current nasal mask.²



Minimal parts make the AirFit N20 easy to use and clean



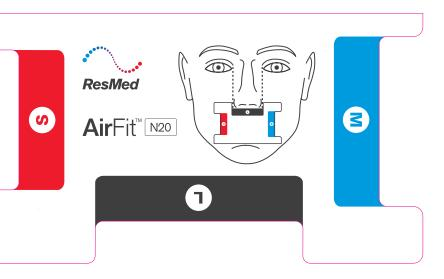


Sizing tips

AirFit N20 has three interchangeable cushion sizes - small, medium and large. The modular design of the AirFit N20 means each size cushion easily clicks into the same mask frame, so you can swap between them with ease for more flexibility.

We recommend that you refer to the mask fitting template to gauge which size is the most suitable for each of your patients.

You can download it on ResMed.com/AirFitN20



Real size template

Product codes

	ANZ
AirFit N20 for Her: Small	63520
AirFit N20: Medium	63521
AirFit N20: Large	63522

